


### ATSSMGL SERIES

# QUARTZ CRYSTAL W/ GROUND LEAD

#### **FEATURES**

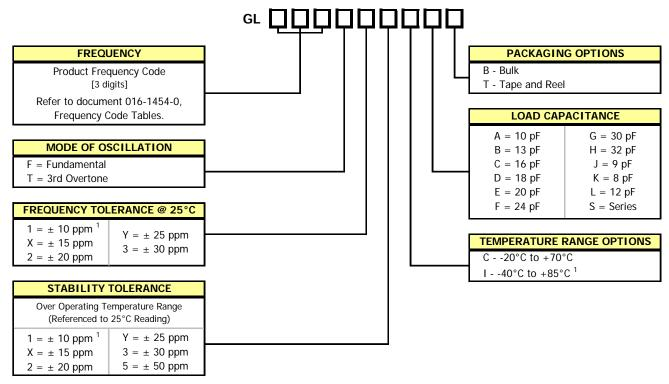
- 3<sup>rd</sup> Lead for Case Ground [HC-49/US-SM Package Type]
- Fundamental and 3<sup>rd</sup> Overtone Crystals
- Stable Frequency Over Temperature and Drive Level
- Frequency Range 3.2 64 MHz
- Frequency Tolerance, Options from ±10 ppm to ±30 ppm
- Frequency Stability, Options from ± 10 ppm to ±50 ppm
- Operating Temperature, -20°C to +70°C & -40°C to +85°C Standard
- Tape & Reel Packaging Standard
- RoHS/Green Compliant (6/6)



#### **APPLICATIONS**

The ATSSMGL [Ground Lead] crystal series offers excellent long-term stability and reliability in a proven resistance-weld metal package. The excellent shock performance makes it suitable for microprocessor, telecommunication, industrial, consumer electronics and networking applications.

#### ORDERING INFORMATION



<sup>1]</sup> Check factory availability for "111" Tolerance/Stability/Temperature combination.

Not all performance combinations and frequencies may be available.

Contact your local CTS Representative or CTS Inside Sales Representative for availability.

### ATSSMGL SERIES QUARTZ CRYSTAL W/ GROUND LEAD

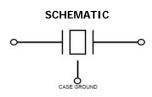
#### **ELECTRICAL CHARACTERISTICS**

	PARAMETER	VALUE	
ELECTRICAL PARAMETERS	Frequency Range	3.2 MHz to 64.0 MHz	
	Operating Mode	Fundamental or 3rd Overtone	
	Crystal Cut	AT-Cut	
	Frequency Tolerance @ +25°C *	±10, ±15, ±20, ±25, ±30 ppm	
	Frequency Stability Tolerance *	±10, ±15, ±20, ±25, ±30, ± 50 ppm	
	(Over Operating Temperature Range, Referenced to +25°C Reading)		
	Operating Temperature Range *	-20°C to +70°C and -40°C to +85°C	
	Equivalent Series Resistance	See ESR Table	
	Load Capacitance	See Ordering Information	
	Shunt Capacitance (C <sub>0</sub> )	7.0 pF Maximum	
	Drive Level	100 μW Typical, 1,000 μW Maximum	
	Aging @ +25°C	±3 ppm/yr Typical, ±5 ppm/yr Maximum	
	Storage Temperature Range	-40°C to +85°C	

\* See Ordering Information

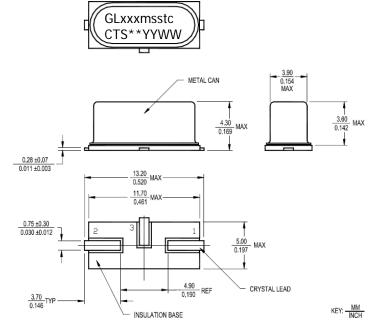
#### **EQUIVALENT SERIES RESISTANCE TABLE**

FREQUENCY RANGE	OSCILLATION MODE	ESR MAXIMUM
3.20 MHz - < 4.00 MHz	Fundamental	150 Ohms
4.00 MHz - < 5.00 MHz	Fundamental	120 Ohms
5.00 MHz - < 8.00 MHz	Fundamental	80 Ohms
8.00 MHz - < 12.00 MHz	Fundamental	60 Ohms
12.00 MHz - < 20.00 MHz	Fundamental	40 Ohms
20.00 MHz - < 30.00 MHz	Fundamental	30 Ohms
27.00 MHz - 64.00 MHz	3rd Overtone	80 Ohms



#### MECHANICAL SPECIFICATIONS

#### PACKAGE DRAWING



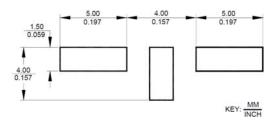
#### MARKING INFORMATION

- GLxxxmsstc Truncated CTS Part Number. [Packaging code is not required in the marking.]
  - a) GL ATSSMGL platform.
  - b) xxx 3-digit Frequency Code. [Reference document 016-1454-01]
- 2. m Operating Mode; F = fundamental,  $T = 3^{\text{rd}}$  Overtone.
  - c) sstc Tolerance, Stability, Temperature and Load Capacitance codes. Reference Ordering Information.
- 2. \*\* Manufacturing Site Code.
- 3. YYWW Date Code, YY year, WW week.
- 4. Complete CTS part number, frequency value and date code information must appear on bag and box labels.

#### NOTES

- 1. Lead finish (e1), SnAgCu.
- 2. Reflow conditions per JEDEC J-STD-020; 260°C maximum, 10 sec.
- 3. MSL = 1.

#### SUGGESTED SOLDER PAD GEOMETRY





## ATSSMGL SERIES QUARTZ CRYSTAL W/ GROUND LEAD

#### **PACKAGING INFORMATION**

#### Tape and Reel [For Reference]

DIMENSIONS IN MILLIMETERS

